

# Owners Manual PT710



# **Professional Lecture Sound Provider**

www.pyleaudio.com

# SAFETY INSTRUCTIONS



Intended to alert the user to the presence of uninsulated "dangerous voltage" within the product's enclosure that may be strong enough to create a risk of electric shock to a person.



Intended to alert the user to the presence of important operating and maintenance (servicing) instructions in the literature accompanying the product.

CAUTION: To reduce the risk of electric shock, DO NOTATTEMPT TO OPEN THE AMPLIFIER OR REMOVE THE COVER. There are not user serviceable parts inside - please use a qualified technician for all servicing.

WARNING: To prevent electrical shock or fire hazard, this amplifier should not be exposed to rain or moisture. Do not place objects filled with liquid, such as vases, on amplifier.

When using electrical products, caution should always be used. Please read and keep these safety instructions.

- 1. Do not use this apparatus near water.
- 2. Clean only with a dry cloth.
- Do not black any of the ventilation openings. Install the amplifier in accordance with all manufacturer's instructions.
- 4. Do not install near any heat source, such as a radiator, heat register, stove or other apparatus (including amplifiers).
- 5. Do not alter a polarized plug (two blades with one wider than the other) or grounding-type plug (two blades with a third prong), as they provide protection. If the provided plug does not fit into your outlet, consult an electrician for replacement of the obsolete outlet.
- Protect the power cord from being damaged, particularly near the plugs, convenience receptacles and the point where they connect to the amplifier.
- 7. Only use attachments/accessories provided by the manufacturer.
- Use only with a cart, stand, tripod, bracket, or table specified by the manufacturer, or sold with the amplifier. When a cart is used, caution when moving to avoid injury from tipping over.

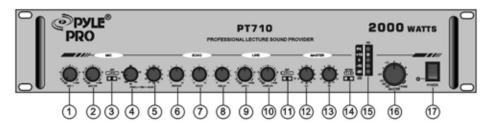
- 9. Unplug the amplifier during lightning storms or when unused for long periods of time.
- 10. Refer all servicing to qualified service personnel. Servicing is required when the amplifier has been damaged in any way. Some examples- when the power cord or plug is damaged, liquid has been spilled, objects have fallen into the amplifier, the amplifier has been exposed to rain or moistture, it does not operate normally, or has been dropped.
- 11. Never break off the ground pin and connect only to a proper power supply type, indicaed on the unit. For more information, write for our free booklet "Shock Hazard and grounding".
- 12. If this product is to be mounted on an equipment rack, rear support should be provided.
- 13. Exposure to extreme high noise levels may cause permanent hearing loss. Individuals vary considerably in regards to noise-induced hearing loss, but nearly everyone will experience some damage if exposed to intense noise for an extended period of of time.

The US Government' Occupational and Health Administration (OSHA) has specified the following permissible noise level exposures:

SOUND LEVEL dBA, SLOW RESPONSE	DURATION PER DAY IN HOURS
8	90
6	92
4	95
3	97
2	100
11/2	102
1	105
1/2	110
1/4 ORLESS	115

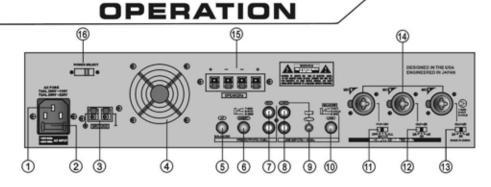
According to OSHA, any exposure in excess of the above permissible limits could result in some hearing loss. Ear plugs or protecors to the ear canals must be worn when operating this amplification system, in order to prevent permanent hearing loss, if exposure is in excess of the limits as set forth above. To ensure against potentially dangerous exposure to high sound pressure levels, it is recommended that all persons exposed to equipment capable of producing high sound pressure levels such as this amplification system be protected by hearing protectors while this unit is in operation.

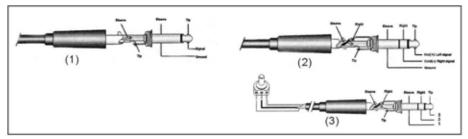
## **OPERATION**



- 1. MIC1 VOLUME
  - Mic1 volume control
- 2. MIC2/3 VOLUME
  - Mic2/3 volume control
- 3.MIC HPE SWITCH: 200Hz/300Hz/400Hz
  - Mic input sensitivity control
- 4/5. MIC EQ HM FREQ (500Hz-10KHz)
  - Mic frequency control
- 6.MIC ECHO REPEAT
  - Mic echo repeat control
- 7. MIC ECHO
  - mic echo control
- 8. MIC DELAY
  - Mic delay control
- 9.LINE1 VOLUME
  - Line 1 volume control
- 10.LINE2/3 VOLUME
  - Line 2/3 volume contro
- 11.LINE HPE SWITCH: 50Hz/100Hz/200Hz
  - Mic input sensitivity control
- 12.LINE EQ:LO
  - Line bass control (±15dB)
- 13.LINE EQ: HI
  - Line treble control (±15dB)
- 14.METER SOURCE SELECTOR (M/L/O)
- 15.5-DOT LED VU METER
  - line 1/2 and meter level LED indicator
- 16.MASTRE VOLUME
  - Master volume control
- 17. POWER SWITCH

This heavy-duty, rocker-type switch turns on the power to the amplifier. When the unit is turned on, there is a three second delay, which reduces/eliminates the turn-on ransients associated with the system equipment connected to the amplifier and protects the spekaers.





#### 1. POWER INPUT

This is a standard IEC power connector. An AC main cord, which has the appropriate AC plug and rating for the intended operating voltage, is included in the carton.

- 2. POWER FUSE
- 3. GROUND LIFT/LINE
- 4. FAN COOLING
- 5. PRE OUT JACK
- 6. INSERT JACK: as (3) connection
- 7. RECORDING JACK

8/9/10. LINE 1/2/3 INPUT JACK.

- 11.+18V PHANTOM SWITCH (OFF/MIC1/MIC3/ALL)
- 12/13. MIC2 MIC1 INPUT GAIN SELECTOR

(+25dB, +35dB, +45dB)

14. MIC1/2/3 INPUT: as (1) and (2) connection

Cannon and input jack connector provide balance or unbalance input mode.

#### 15. SPEAKER OUTPUT

The amplifier provides (3) four conductor speaker connectors, one for each channel and one for bridge mode.

#### 16. POWER SELECT

Switch to choose 110-120V or 220-240V power supply.

## SPECIFCATIONS

#### FEATURES:

Three XLR Mic Input jack with Sensitivity selector(25db,35db,45db) and Frequency Selector(200,300,400)

Three Line Input (one RCA, one 1/4 "TPS balanced jack, one 3.5mm

Input jack) with Frequncy Selector(50hz,100hz,200hz)

Three Output (One RCA, two 1/4 "TPS balanced jack)

S/N:102db

Master Volume/Low/High control for main Channel

MIC Volume control with Frequncy Selector(500,1k,3k,7k,10k),

+-15db Special Frequency volume provider selector

Repeat/Echo/Delay control for MIC ECHO

110V/220V Switchable Power Source

Rack Mount Brackets

Dimensions: 19"w x 3.1"h x 13"d

Weight: 14.3 lbs

### SPECIFIATIONS:

 INPUT SPECIFIATIONS: Input characteristics:

Input impedance balance...20k ohms Non -balance.......10k ohms Input level......+4dB

Power Input:

Input Voltage......115/230v(AC) Frequency......50/60Hz

2. OUTPUT SPECIFCATIONS:

Frequency response:

+0, -0.2 dB......20K Hz

power (each channel):

2000 Watts Total Power



w w w.pyleaudio.com

718.535.1800 718.236.2400(fax) 1600 63rd Street, Brooklyn NY 11204